# **USM Enrollment Projections**

Board of Regents Finance Committee April 1, 2021



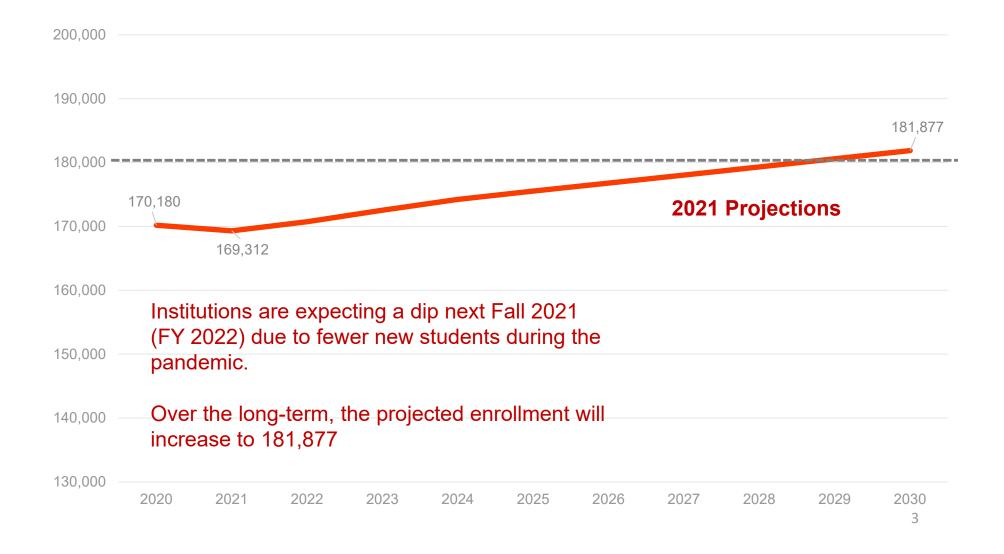


## **Enrollment Projection Overview**

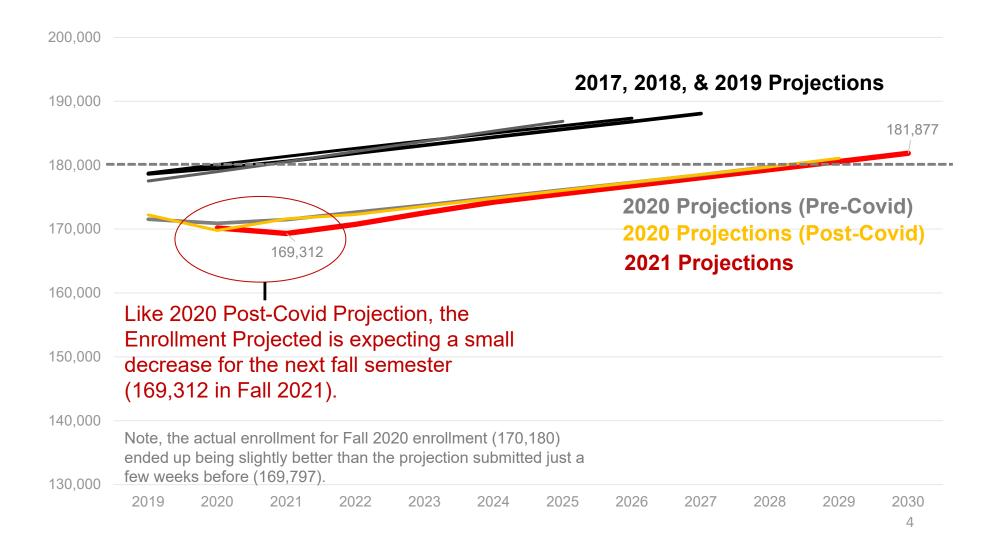
- USM is about 6,000 students less than the peak enrollment 176,423 in Fall 2018 – starting from a lower base each year
- USM continues to follow the same long-term rate of change
  - The long-term tracks along same trajectory but about 10,000 less than projections from 2017, 2018, 2019
- Campuses are uncertain about the short-term
  - Some are maintaining the same size
  - Some project decrease
  - Some project an increase
- Enrollment mix is less certain part-time/full-time and UG/GR



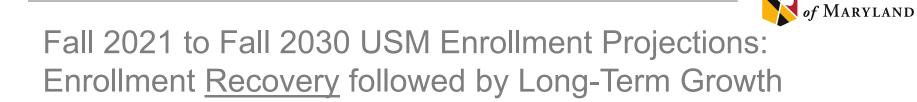
### Fall 2021 to Fall 2030 USM Enrollment Projections

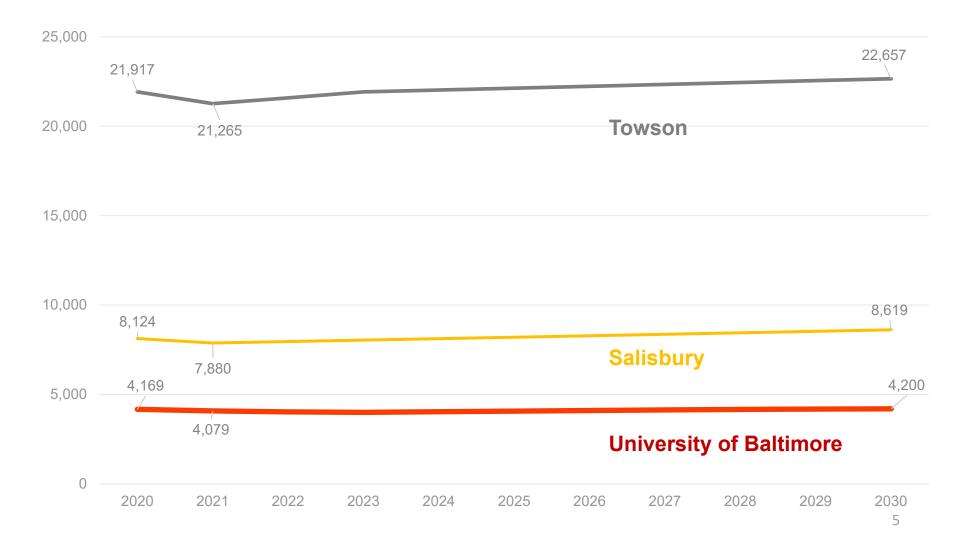


USM Projections Continue to Follow the Same Pattern: Same Growth Rate Over the Long-term



UNIVERSITY SYSTEM





UNIVERSITY SYSTEM

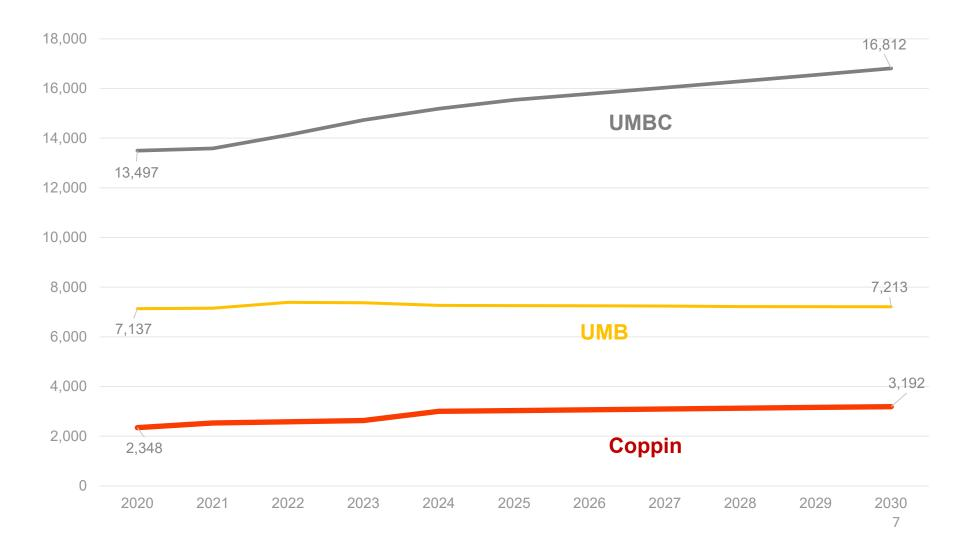


### Fall 2021 to Fall 2030 USM Enrollment Projections: Enrollment <u>Stability</u> followed by Long-Term Growth

65,000											63,375
60,000											
55,000	58,526 58,526 <b>UMGC</b>										
50,000											
50,000	2020	2021	2022	2023	2024	2025	2026	2027	2028	2029	2030
10,000											
9,000											
8,000											7,115
7,000											1,110
6,000	6,250	6,171	Bowie								
5,000	4.057										5,005
4,000	4,857	4,872					Fro	stburg			3,140
3,000											3, 140
2,000	2,647 2,648 UMES										
1,000											
0											
	2020	2021	2022	2023	2024	2025	2026	2027	2028	2029	2038



# Fall 2021 to Fall 2030 USM Enrollment Projections: Short-term Growth and Long-term Growth



## Fall 2021 to Fall 2030 USM Enrollment Projections: UMCP Enrollment Stability with Enrollment Mix Change

	Fall 2019	Fall 2020	Projected Fall 2021	Projected Fall 2025-2027	Projected Fall 2028-2030
UG FT	28,390	28,160	28,028	27,437	27,391
UG PT	2,121	2,715	2,772	2,713	2,709
GR FT	7,877	7,460	7,477	7,933	7,971
GR PT	2,355	2,374	2,323	2,467	2,479
Total	40,743	40,709	40,600	40,555	40,550

More part-time undergraduate & graduate students, fewer full-time undergraduate students, and more full-time graduate students.

UNIVERSITY SYSTEM

of MARYLAND



## Summary

**Campus Enrollment Projections** 

- Account for short-term uncertainty
- Follow a similar trajectory and long-term strategy
- Incorporate long-term changes (demographic changes and attendance patterns)

USM will maintain 169,000 to 170,000 for the short-term Continue to pursue 180,000 in the long-term

## **Questions and Discussion**



Chad Muntz Assistant Vice Chancellor Institutional Research, Data, & Analytics Office of Administration and Finance <u>cmuntz@usmd.edu</u>