USM Fall 2019 Preliminary Fall Enrollment & FY 2020 Estimated Full-Time Equivalent Report

Committee on Finance November 19th , 2019



Office of Institutional Research, Data & Analytics Administration and Finance



Purpose of the Report

- Policy on Enrollment III 4.10
- Attainment per campus enrollment plans
- Full-time Equivalent (FTE) provides a fiscal outlook



Fall 2019 and FY 2020 Overview

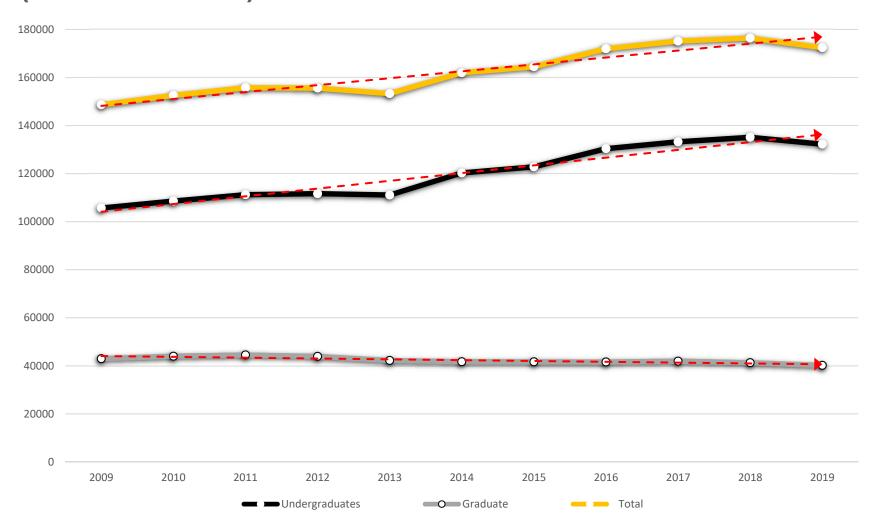
USM decreased from FY 2019 to FY 2020

USM is still following the same trajectory for enrollment

Enrollment recovery is slower and dependent on student pipeline and success



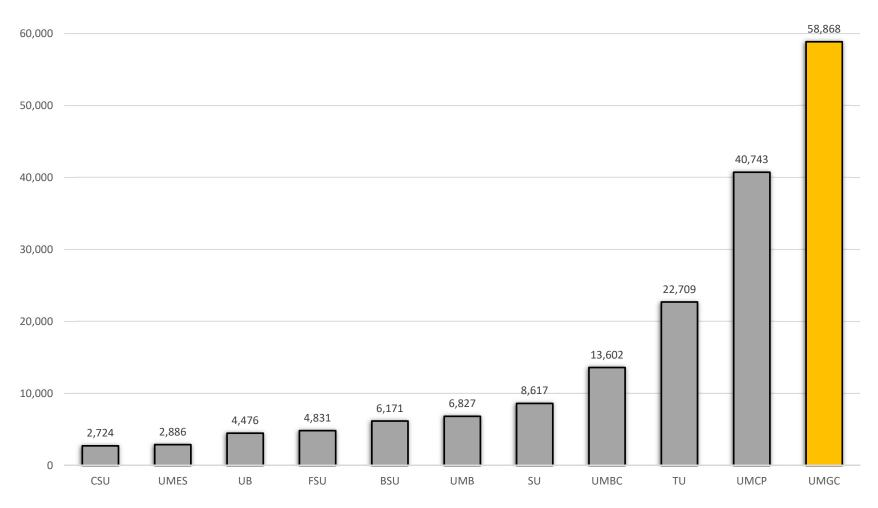
USM Enrollment Trajectory (Fall 2009-2019)





Fall 2019 Enrollment

70,000





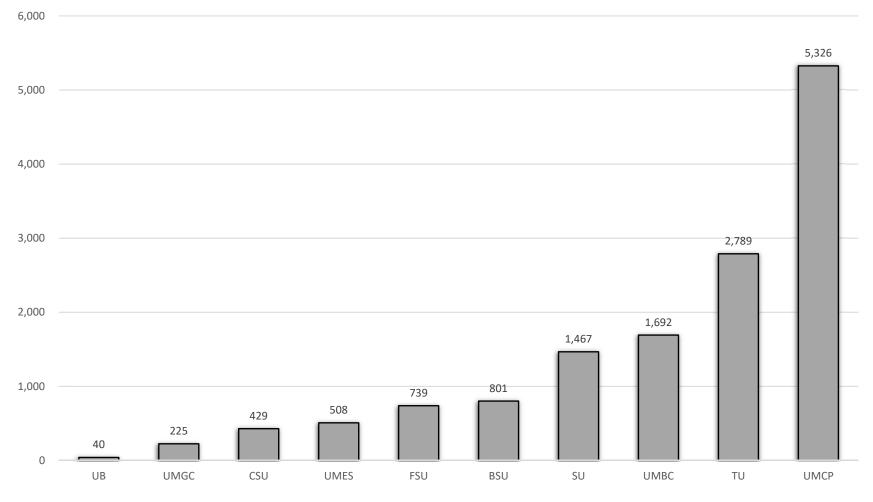
FY 2020 FTE Estimate

40,000

35,770 35,000 33,923 30,000 25,000 20,000 18,869 15,000 11,099 10,000 7,755 6,933 5,093 4,130 5,000 2,966 2,680 2,191 0 CSU UMES UB FSU BSU UMB SU UMBC ΤU UMCP UMGC



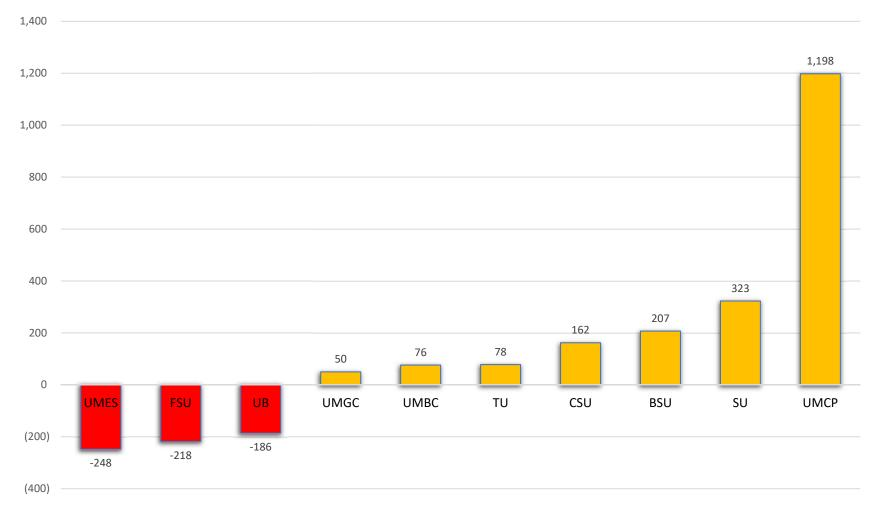
Fall 2019 First-Time, Full-Time New Undergraduates



7

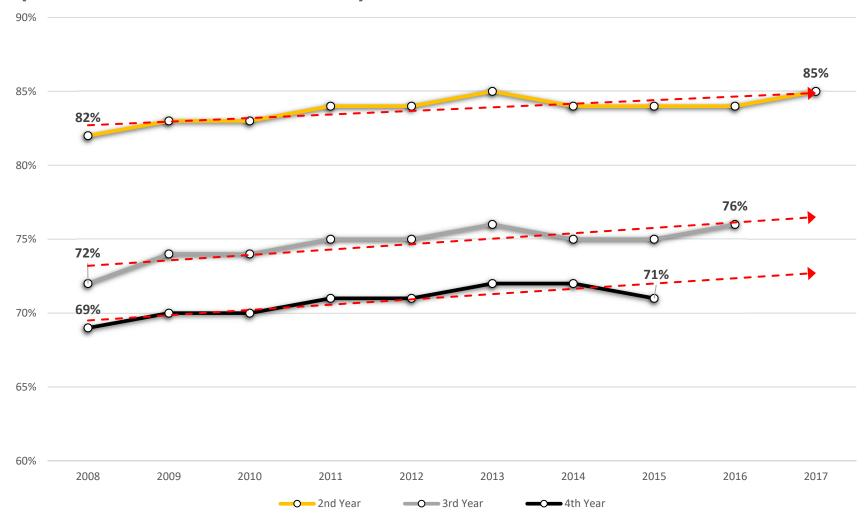


First-Time, Full-Time New Undergraduates 5-Year Changes





USM First-Time, Full-Time Retention Trends (Fall Cohort 2008-2017)





Enrollment Influences

- Increased student success
- Fewer transfers from community colleges
- Change in resource availability



FY 2020 Summary

- USM decreased from FY 2019 to FY 2020
 - The first-time, full-time undergraduate cohort remained above 14,000 for the third year in a row
- USM is still following the same trajectory for enrollment
 - Institutional enrollments vary
- Enrollment recovery is slower than enrollment loss
 - College-ready new undergraduates seeking in-state opportunities is limited
 - New pipelines must be established
 - Retention remains a key strategy for enrollment stability/growth

Questions?



Chad Muntz Assistant Vice Chancellor Institutional Research, Data, & Analytics Office of Administration and Finance <u>cmuntz@usmd.edu</u>